CAM LOCK

Lock range especially indicated for damp environments.

The Cam Lock is intended for facilities where lockers are dedicated to one specific environment, the lock is particularly suited to use in wet areas.

The stainless steel pins, a unique solution in the industry, make the locks highly resistant to corrosion and constant use.

Cam Lock Front







KEY FEATURES

Finish:



Chrome

Operation:



Key Lock

Security:





Standard Level

Suitability:



Suitable for Wet Areas









COIN CLASSIC LOCK

Coin Operated Locks For wet areas.

The material used in the manufacture of these coin locks are highly resistant to corrosion, making them the ideal solution for wet areas.

The stainless steel pins offer greater resistance and security than conventional brass pins.

The Lock is supplied with a security key, which is flat and reversible and thus pleasant and easy to use.

Coin Classic Front

Coin Classic Back





KEY FEATURES

Finish:



Lock Body: PC/ABS Lock: Chrome

Operation:



Coin/Key Lock

Security:




Medium to High Level

Suitability:



Suitable for Wet Areas









HASP LOCK

A simple and effective Padlock Lock.

Designed for lockers up to 20mm, the Hasp lock is robust, and highly resistant to humidity.

It's easy to mount system offer a simple and effective solution for heavy duty use in collective installations.

Featuring an anti-rotation system.

Hasp Front

Hasp Back



KEY FEATURES

Finish:



Chrome

Operation:



Padock

Security:



High Level

Suitability:



Suitable for Wet Areas





